

# **PIXIE WEATHER** PROOF BOX

#SWPXG66CL

### **Basic operation**

- Install PIXIE Power point and PLUG-IN 3 pin sockets and AC adaptors.
- Clamp cover closed for full **IP66** protection

### Applications

Installing PIXIE Power points for garden lighting control, pool equipment control and outdoor and wet conditions.

## Whats in the box

Light grey weatherproof box with clear lid \* 1 PVC conduit adaptor (25mm to 20mm) \* 1 Switch plate screws \* 3 Weather seal small caps

#### Accessories ( 🕨 )

Made for PIXIE Powerpoints, switch plates and smart module mounting in IP66 conditions. Fits most power points from most manufacturers.



#### Download the PIXIE and **PIXIE PLUS Apps** ooale Plav

pp Store





#SWPXG66CL **PIXIE WEATHER PROOF BOX** 



Bring smart control to your garden lights and pool equipment by installing a PIXIE smart power point (part#: SPO23BTAM) inside this IP66 weatherproof enclosure.

### **Features**

- IP66 rated when clamped closed with provided on-board clamp mechanisms
- Allows flex and plug to be connected AND cover to be clamped and locked closed to maintain IP66 rating.
- Multiple conduit entry points, drain points and rear knockouts as needed.
- Padlock slot for locking
- Suitable for most manufacturers power points AND PIXIE Smart power points.

### Important Considerations

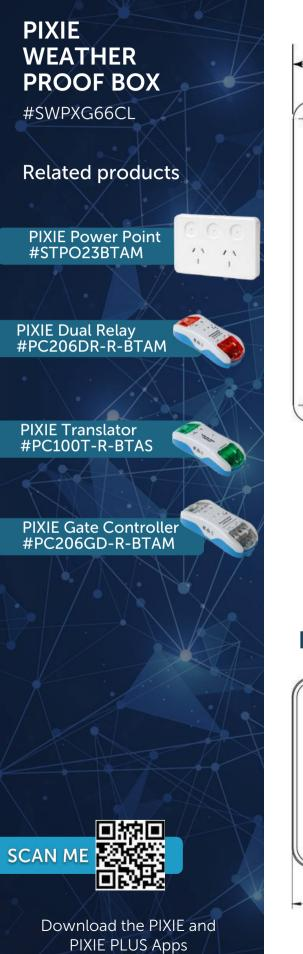
Please close the lid and secure the latches after installation, to achieve full IP66 protection.

Please seal the gap between the box and mounting surface, to ensure the designated IP ratings is maintained.

Do not expose the connected device to water with the lid open.





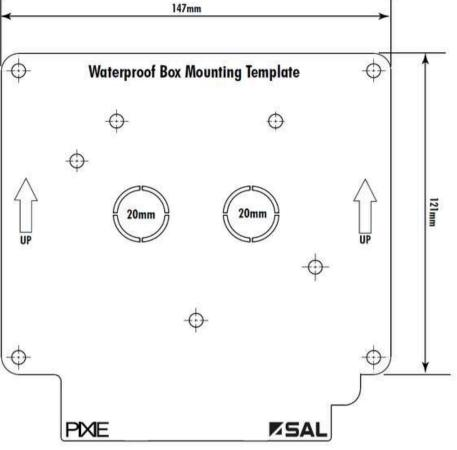


Get IT ON Google Play

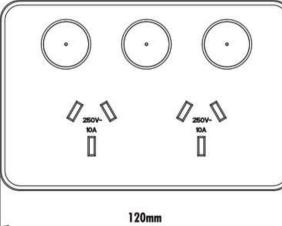
Download on the

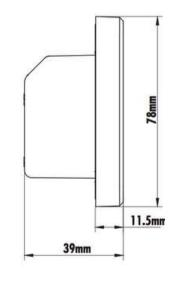
App Store

### Dimensions



## **PIXIE Smart Power Point**





Trademarks belong to the respective parties and are not associated with SAL PDF Prepared 08-02-2022

© Copyright SAL - All Rights Reserved

 $-\mathbf{X}$ 

PLUS