PIXIE Smart Dimmer

#SDD350BT



Basic operation

- 1 click operate lights on/off
- To dim, long press and hold.
- 2 clicks go to maximum output
- 4 clicks manual pairing
- 5 clicks set minimum dim
- 9 clicks rest device

Applications

Residential dwellings for retrofit, renovation and new build; apartments; hotels and hospitality venues.

Whats in the box

1 x Smart dimmer, 1 x silicone adaptor/spacer, 3 x switch caps, 1 x capacitor, installation instructions

Accessories

PIXIE Ambience wall and faceplates in White/Grey/Black

SCAN ME



Download the PIXIE and PIXIE PLUS Apps







#SDD350BT PIXIE Smart Dimmer



Push button smart dimmer for lighting control with wireless Bluetooth Mesh Technology in residential, hotel and hospitality spaces. Comes with 24hour/7 Day scheduling, Groups, Scenes and mobile app control and configuration.

Features

- Suitable for dimming LED, tungsten, halogen light sources
- Fit most branded switch plates and PIXIE Ambience plates
- Smart functions and configuration via phone/tablet with PIXIE or PIXIE Plus app
- Memory dimmer function returns to previous dimmed level from off
- Over temperature protection, overload protection, short circuit protection
- Complies with Australian and New Zealand: AS/NZS 60669.2.1
- LED indicator shines bright when the dimmer is on, and faint when the dimmer is off for locating in the dark
- LED indicator can be enabled and disabled through the PIXIE or PIXIE Plus app, when disabled, the indicator is off at OFF state, and lit at ON state

Electrical

220-240VAC
2W*/350W - 200VA LED
Phase cut - Trailing edge
0 to 40°
15 metres typical indoors ***
IP20







Related products

PIXIE 350W Switch SWL350BT G2



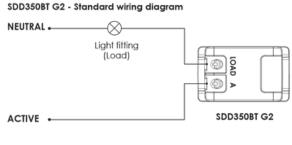
PIXIE Timer Switch

#STS350BT

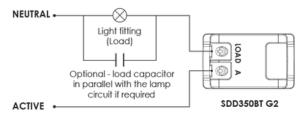


PIXIE Multifunction #SMFBTAS

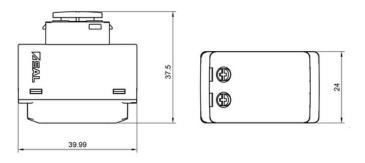
Wiring Diagram



SDD350BT G2 - Optional wiring diagram



Dimensions









Download the PIXIE and PIXIE PLUS Apps





